NUTP7 Series

24V Standard Non-Encapsulated LED Tape Light

Source: 1.5W/ft. LED 80lm/ft.

Type **Project** Catalog No. Notes

PRODUCT DESCRIPTION

24V Standard LED Tape is designed to cast no shadows, the flexible tape light boasts a desirable glow. Producing 70+ lumens, the low profile tape is the ideal for coves, architectural details, under and in cabinets, toe kicks, and back lighting.

FEATURES

- Available in 16' kit, 16' roll, 12" section, and 4" section
- 80 lumens per font
- Separable every 12", easily disconnected and connected without soldering
- · Field cuttable every 4" or 6 LEDs
- Easy to install; pre-applied 3M™ tape or 15 acrylic mounting clips (included with roll/kit)
- Single color illumination in three color temperatures (2700K, 3000K or 4200K)
- No soldering or additional wiring is required

INCLUDED WITH EVERY 16' ROLL

(1) 16' Tape Light Roll with 12" separable sections, (15) Acrylic Mounting Clips with screws [NATL-401], and (1) 9" Power Line Interconnector [NATL-509].

INCLUDED WITH EVERY 16' KIT

(1) 16' Tape Light Roll, (15) Acrylic Mounting Clips with screws [NATL-401], (1) 9" Power Line Interconnector [NATL-509], (5) Shrink Wrap Tubes [NATL-400] and (1) 24W Plug-In Driver [NATL-524].

SPECIFICATION

Construction: The tape can be cut every 4" or 6 LEDs at marked intervals, cutting does not effect circuit. LED Tape Light is also separable every 12", simply separate pieces as this eliminates soldering when using partial rolls.

Mounting: Each Tape Light includes pre-applied 3M™ adhesive tape for simple installation. Optional channels and clear acrylic clips are available.

LIMITATIONS

- · Not rated or warranted for enclosed applications
- · Tape light and most accessories are not rated for in-wall installation (NATL-W16-2 is rated for in-wall installations)
- · Do not install in where LED chips are exposed to direct sunlight, as damage to the phosphor will occur

ELECTRICAL

Input Voltage: 24V

Light Source: 18 LEDs per foot

Lumens / Wattage: 80lm / 1.5W per foot

Color Temperature: 2700K (Warm White), 3000K (Warm White) or 4200K (Cool White)

Color Rendering Index: 90 CRI Operating Temperature: -25°C to 45°C Dimming: Dimmable with Dimmable LED Driver

Maximum Run Length: 64'

LABELS AND LISTINGS

- cULus Listed for Damp Locations
- 3-Year Limited Warranty





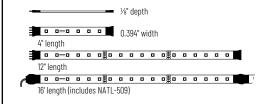






PRODUCT IMAGES & DIMENSIONS





24V Standard Non-Encapsulated LED Tape Light


Length / Finish	CCT / CRI	Section Length
NUTP7-W16LED = 16' Roll / White finish	927 = 2700K / 90 CRI	(blank) = 16' Roll
NUTP7-WLED = Section / White finish	930 = 3000K / 90 CRI	/4 = 4" Section
	942 = 4200K / 90 CRI	/12 = 12" Section
NUTP7-W16LED = 16' Kit	927K = 2700K / 90 CRI	(blank) = 16' Kit with LED Driver
	930K = 3000K / 90 CRI	
	942K = 4200K / 90 CRI	

Example: NUTP7-WLED930/12 = 12" 24V Standard LED Tape Light, 3000K / 90 CRI



NUTP7 Series

24V Standard Non-Encapsulated LED Tape Light Accessories





"Y" Splitter Cable

NATL-300W

Allows splitting the Tape Light from a run or driver, into two separate runs.



X-Splitter Cable

NATL-301W

Allows splitting the Tape Light from a run or driver, into three separate runs.



Interconnection Cable

NATL-202W 2" Cable NATL-206W 6" Cable NATI-218W 18" Cable NATL-236W 36" Cable NATL-272W 72" Cable

Allows easy linking of two Tape Light sections. Cables are flexible and can be moved in any direction, or be joined together for custom lengths.



Power Line Interconnector

NATI-509W 9" Cable

Connects any Tape Light run to a driver. (1) Power line interconnector is included with every Tape Light roll/kit.



Power Line Interconnector with On/Off Switch

NATL-511W 11" Cable

Allows individual switching on any Tape Light run, and connect LED Tape Light run directly to LED Driver.



Shrink Wrap Tube

NATL-400 Pack of 5

Seals connection made in the field Necessary to maintain cULus listing. Two shrink wrap tubes are included with every Tape Light roll and section.



End Cap

NATL-403

NATL-403W White Covers open end of Tape Light.

Black



Clear Acrylic Mounting Clips

NATL-401

Use in conjunction with adhesive backing to attach Tape Light to a surface. Pack of 15 clear acrylic mounting clips are included with every Tape Light roll.

Pack of 15



4' Plastic Channel

NATL-420B Black NATL-420W White


Mounts Tape Light to various surfaces. Tape Light snaps into the channel. Field cuttable.



Mounting Clips for Channels

NATL-CMC Pack of 15

Mounting clips for NATL-C23, NATL-C24 and NATL-C27. Pack includes 15 mounting clips.



4' Shallow Recessed Channel

Used to mount tape light recessed in a surface. Plastic diffuser and end caps included. Field cuttable.



4' Shallow Recessed Channel

NATI 2-C23A Aluminum

Used to mount tape light recessed in a surface. Diffused lens, end caps and mounting hardware are included. Field cuttable.



4' Shallow Channels

NATI-C24A NATL-C24B

Aluminum Black NATL-C24W White

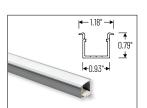
Used to mount tape light to various surfaces. Plastic diffuser and end caps included. Field cuttable.



4' Shallow Channel

NATL2-C24A Aluminum

Used to mount tape light to various surfaces. Diffused lens, end caps and mounting hardware are included. Field cuttable.



4' Deep Recessed Channel

NATL-C25A

Used to mount tape light recessed in a

Aluminum

surface. Plastic diffuser and end caps included. Field cuttable.



4' Deep Recessed Channel

NATL2-C25A Aluminum

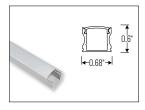
Used to mount tape light recessed in a surface. Diffused lens, end caps and mounting hardware are included. Field cuttable.



4' Deep Channels

NATL-C26A Aluminum NATL-C26W


Used to mount tape light to various surfaces. Plastic diffuser and end caps included. Field cuttable.



4' Deep Channel

NATL2-C26A

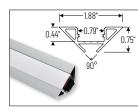
Used to mount tape light to various surfaces. Diffused lens, end caps and mounting hardware are included. Field cuttable.



4' J-Style Channel

NATL-C27A Aluminum

Used to mount tape light to various surfaces. Field cuttable.



4' Corner Channels

NATL-C28A	Aluminum
NATL-C28B	Black
NATL-C28W	White

Plastic diffuser and End caps included. Field cuttable



NUTP7 Series

24V Standard Non-Encapsulated LED Tape Light Drivers & Accessories



Project

Catalog No.

Notes



Direct Plug-In LED Driver

NATL-524W 24V 24W NATL-545W 24V 45W

Input Voltage: 120V Cable Length: 6'



Direct Plug-In LED Driver

NATL-596W 24V 96W

Input Voltage: 120V Input Wire: 44" Cord and Plug Output Wire: 58" Power line connector



Class II Hardwire LED Driver

NATL-5100HW 24V 81.6W

Input Voltage: 120-240V Dimming: Non-Dimmable Includes: 10' Power Line Connector



Class II Universal Dimming Driver

NPSU-60W/24 60W NPSU-96W/24 96W NPSU-3X96W/24 3x 96W

Input Voltage: 110-277V

Dimming: Triac, ELV, MLV, 0-10V, PWM Note: Power Line Connector(s) not

included



Class II Hardwire LED Driver **ELV** Dimming

NATLED-5040HW 24V 40W NATLED-5075HW 24V 75W

Input Voltage: 120V Dimming: ELV

Includes: 10' Power Line Connector



Class II Hardwire LED Driver MLV Dimmina

NMT-48/24C2D1

Input Voltage: 120V Dimming: Magnetic Low Voltage Includes: 10' Power Line Connector

Class II Hardwire LED Driver with Breakers, MLV Dimming

120V input

277V input

NMT-303/24C2D1 NMT-303/24C2D2

Input Voltage: 120V or 277V Dimming: Magnetic Low Voltage

Breakers: (3) 100W Note: Power Line Connector(s) not

included

48W



Class II Hardwire LED Driver with Regulator, MLV Dimming

NMTD-60/24D NMTD-96/24D 24V 60W 24V 96W

Input Voltage: 120-277V Dimming: Magnetic Low Voltage Regulator: Integral regulator for constant current and voltage Includes: 10' Power Line Connector



NEXUS® All-in-One LED Driver and Dimmer

24V 60W

NATL-SWEX60/24A NATL-SWEX100/24A 24V 100W

Input Voltage: 120V Dimming: Integral Dimmer

Description: Eliminates the driver and allows 120V input and 24V output from a single gang box. 100-5% dimming and on/off switch.



Power Line Connector

NALTL-10 10' Power Line 30' Power Line NALTL-30

For use with Class II drivers. Carries output from driver, requires power line interconnectors.

NATL-302W 5" Splitter

Splits power line connector into two separate leads, requires power line cable.



Touch Dimmer with Memory

NATL-518W

72W max., no power fail memory, touch on/off and hold to dim.



Low Voltage Splice Box

NATI -415W

Use to join low voltage lead to power line connector



Terminal Block

NATL-407 4-Way

2-3/8"L x 1-1/8"W x 7/8"D

NATL-408 8-Way 4"L x 1-1/8"W x 7/8"D



Wire Clip, Plastic - 10pk

NATL-404W NATL-405W NATL-406W

J-Clip Over the Wire Square Clip

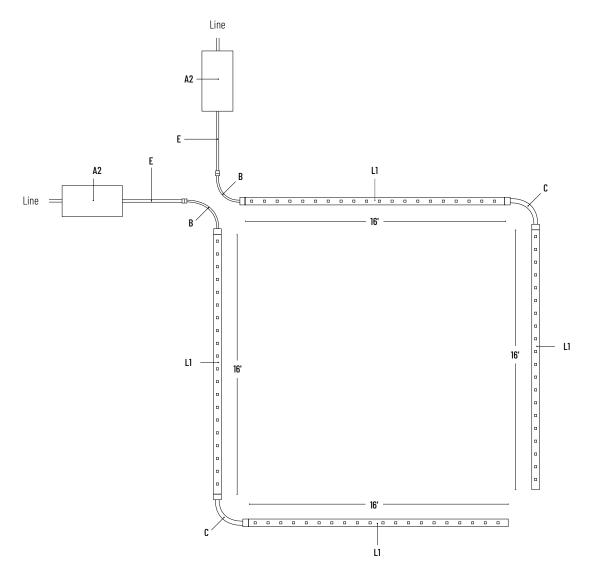


2' Wire Raceway

NATI-422B Black NATL-422W

Field-cuttable plastic. Includes wire channel with double faced tape and cover.

Туре		
Project		
Catalog No.		
Notes		



	DESCRIPTION	ITEM #		
A2	24V 60W Dimmable Class II Hardwire LED Driver	NMTD-60/24D		
В	24V 9" Power Line Interconnector (one included with each Tape Light roll)	NATL-509		
С	2" Interconnection Cable 6" Interconnection Cable 18" Interconnection Cable 36" Interconnection Cable 72" Interconnection Cable	NATL-202 NATL-206 NATL-218 NATL-236 NATL-272		
E	10' Power Line Connector (one included with Class II drivers) 30' Power Line Connector	NALTL-10 NALTL-30		
L1	24V 16' LED Tape Light Rolls (Disconnect every 12" or can be cut every 4", contains (16) 12" segments)	(4) NUTP7-W16LED(CCT)		
*Note: All drivers require power line interconnector to connect to tape				

*Note: All drivers require power line interconnector to connect to tape.

