### **NUTP51 Series**

24V Continuous Hy-Brite LED Tape Light

Source: 4.25W/ft. LED 375lm/ft.

### PRODUCT DESCRIPTION

Hy-Brite LED Tape is the perfect solution when you need more light than Standard LED Tape but less than high output LED Tape. Producing 210 lumens, the Hy-Brite uses the same connectors and accessories as the High Output LED Tape. The low profile tape is the ideal for coves, architectural details, under and in cabinets, toe kicks, and back lighting.

#### **FEATURES**

- · 20' or 100' Spool Economical and Efficient
- 24V DC system
- · 375 lumens per foot
- Single color illumination in three color temperatures (2700K, 3000K or 4200K)
- Field cuttable every 4" or 4 LEDs
- Easy to install; pre-applied 3M™ tape or acrylic mounting clips (included)

#### **INCLUDED WITH EVERY 100' ROLL**

(1) 100' Tape Light Roll, (50) Acrylic Mounting Clips with screws and (1) 12" Power Line Interconnector

### **INCLUDED WITH EVERY 20' ROLL**

(1) 20' Tape Light Roll, (10) Acrylic Mounting Clips with screws and (1) 12" Power Line Interconnector

### **SPECIFICATION**

Construction: The Continuous LED Tape can be cut every 4 LEDs at marked 4" intervals, cutting does not effect circuit. Easy flip style snap-on connectors connect to the cut ends.

**Mounting:** Each Tape Light includes pre-applied 3M™ adhesive tape for simple installation. Optional channels and clear acrylic clips are available.

#### LIMITATIONS

- · Not rated or warranted for enclosed applications
- Tape light and most accessories are not rated for in-wall installation (NATL-W16-2 is rated for in-wall installations)
- · Do not install in where LED chips are exposed to direct sunlight, as damage to the phosphor will occur

# **ELECTRICAL**

Input Voltage: 24V

Lumens / Wattage: 375lm / 4.25W per foot Color Temperature: 2700K, 3000K or 4200K Color Rendering Index: 90+ CRI Operating Temperature: -25°C to 45°C **Dimming:** Dimmable with Dimmable LED Driver

Maximum Run Length: 25'

### LABELS AND LISTINGS


- · cULus Listed for Damp Locations
- 3-Year Limited Warranty











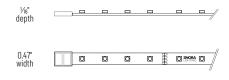
### **PRODUCT IMAGES & DIMENSIONS**



NUTP51-W20LED 20' Roll



NUTP51-W100LED 100' Roll



### 24V Continuous Hy-Brite LED Tape Light

Length	CCT / CRI
NUTP51-W20LED = 20' Roll	<b>927</b> = 2700K / 90 CRI
<b>NUTP51-W100LED</b> = 100' Roll	<b>930</b> = 3000K / 90 CRI
NUTP51-WFTLED = Custom Cut (Oty. Ordered = Length in Feet)	<b>942</b> = 4200K / 90 CRI

Example: NUTP51-W100LED930 = 100' 24V Continuous Hy-Brite LED Tape Light, 3000K / 90 CRI



# **NUTP51 Series**

# 24V Continuous Hy-Brite LED Tape Light Accessories

Project Catalog No.



Flip Type DC Plug Connector

a driver.

NATLCFC-609/3A	3"
NATLCFC-609/12A	12"
NATLCFC-609/48A	48'
NATLCFC-609/96A	96'
Power cord connects NUTP51 tane light to	



Flip Type Splice Connector

NATLCFC-608/3A	3"
NATLCFC-608/12A	12"
NATLCFC-608/48A	48"
NATLCFC-608/96A	96"
Power cord connects NUTP51 tape light to	а
24V input source (No DC plug)	



Type

**Notes** 

Flip Type Interconnector Cable

moved in any direction.


NATLCFC-603A	3"
NATLCFC-606A	6"
NATLCFC-612A	12"
NATLCFC-624A	24"
NATLCFC-648A	48"
NATLCFC-672A	72"
NATLCFC-696A	96"
Allows easy linking of two pieces of NUTP51	
tape light. Cables are flexibl and can be	



Flip Type Link Connector

NATLCFC-600A

Allows connecting	two	pieces	of	NUTP51	tape
light.					




4' Shallow Recessed Channel

NATL-C23A Aluminum Finish Used to mount tape light recessed in a surface. 4' length and field cuttable. Diffused lens and end caps are included.




4' Shallow Channel

NATE-624A	Aluminum Finish
NATL-C24B	Black Finish
NATL-C24W	White Finish
Used to mount tape light	to flat surface.
4' length and field cuttabl	e. Diffused lens and
end caps are included.	




4' Deep Recessed Channel

NATL-C25A Aluminum Finish Used to mount tape light recessed in a surface. 4' length and field cuttable. Diffused lens and end caps are included.



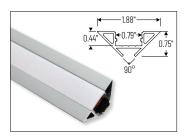
4' Deep Channel

NATL-C26A	Aluminum Finish
NATL-C26W	White Finish
Used to mount tape light	to flat surface.
4' length and field cuttabl	e. Diffused lens and
end cans are included.	



4' J-Style Channel

NATL-C27A Aluminum Finish Used to mount tape light to flat surface. 4' length and field cuttable.



4' Corner Channel

NATL-C28A	Aluminum Finish	
NATL-C28B	Black Finish	
NATL-C28W	White Finish	
Used to mount tape light	t to a corner.	
4' length and field cuttable. Diffused lens and		
end caps are included.		



Mounting Clips for Channels

NATL-CMC Pack of 15 Used to mount compatible channel to surface. Pack includes 15 mounting clips. Compatible Channels: NATL-C23, NATL-C24, NATL-24, NATL-C27



Mounting Clips & 4' Channel

NATHR-680	4' Aluminum Channel
NATHR-685	Pack of 15
Used to mount tape ligh	t to flat surface.



# **NUTP51 Series**

# 24V Continuous Hy-Brite LED Tape Light Drivers & Accessories



**Project** 

Catalog No.

**Notes** 



Direct Plug-In LED Driver

NATL-524W 24V 24W NATL-545W 24V 45W

Input Voltage: 120V Cable Length: 6'



Direct Plug-In LED Driver

NATL-596W 24V 96W

Input Voltage: 120V Input Wire: 44" Cord and Plug Output Wire: 58" Power line connector



Class II Hardwire LED Driver

NATL-5100HW 24V 81.6W

Input Voltage: 120-240V Dimming: Non-Dimmable Includes: 10' Power Line Connector



Class II Universal Dimming Driver

NPSU-60W/24 60W NPSU-96W/24 96W NPSU-3X96W/24 3x 96W

Input Voltage: 110-277V

Dimming: Triac, ELV, MLV, 0-10V, PWM Note: Power Line Connector(s) not

included



Class II Hardwire LED Driver **ELV** Dimming

NATLED-5040HW 24V 40W NATLED-5075HW 24V 75W

Input Voltage: 120V Dimming: ELV

Includes: 10' Power Line Connector



Class II Hardwire LED Driver MLV Dimmina

NMT-48/24C2D1

Input Voltage: 120V

Dimming: Magnetic Low Voltage Includes: 10' Power Line Connector

48W



Class II Hardwire LED Driver with Breakers, MLV Dimming

120V input

277V input

NMT-303/24C2D1 NMT-303/24C2D2

Input Voltage: 120V or 277V Dimming: Magnetic Low Voltage Breakers: (3) 100W

Note: Power Line Connector(s) not

included



Class II Hardwire LED Driver with Regulator, MLV Dimming

NMTD-60/24D NMTD-96/24D 24V 60W 24V 96W

Input Voltage: 120-277V Dimming: Magnetic Low Voltage Regulator: Integral regulator for constant current and voltage Includes: 10' Power Line Connector



NEXUS® All-in-One LED Driver and Dimmer

NATL-SWEX60/24A 24V 60W NATL-SWEX100/24A 24V 100W

Input Voltage: 120V Dimming: Integral Dimmer

Description: Eliminates the driver and allows 120V input and 24V output from a single gang box. 100-5% dimming and on/off switch.



Power Line Connector

NALTL-10 10' Power Line 30' Power Line NALTL-30

For use with Class II drivers. Carries output from driver, requires power line interconnectors.

NATL-302W 5" Splitter

Splits power line connector into two separate leads, requires power line cable.



Touch Dimmer with Memory

NATL-518W

72W max., no power fail memory, touch on/off and hold to dim.



Low Voltage Splice Box

NATI -415W

Use to join low voltage lead to power line connector



Terminal Block

NATL-407 4-Way

2-3/8"L x 1-1/8"W x 7/8"D NATL-408 8-Way

4"L x 1-1/8"W x 7/8"D



Wire Clip, Plastic - 10pk

NATL-405W NATL-406W

NATL-404W J-Clip Over the Wire Square Clip



2' Wire Raceway

NATI-422B Black NATL-422W

Field-cuttable plastic. Includes wire channel with double faced tape and cover.