NMP-A

12V Adjustable Josh LED Puck Light

Source: 3.5W LED 300lm

Type	
Project	
Catalog No.	
Notes	

PRODUCT DESCRIPTION

Adjustable Josh, a slim light disk LED system for accent, under cabinet, in-cabinet, niche, and jewelry cases, and other appplications with limited space. These low-profile fixtures can be spaced together to provide excellent and even illumination on all surfaces. The Josh pucks does not produce a diode image and can be recessed or surface mounted. Combined with ultra low-profile housing, Josh offers unique features and a great ease of installation. LED technology eliminates forward heat from the fixture, also no UV or infrared rays to harm artwork, retail displays or heat sensitive foods. The luminaire produces more light than a traditional 20 watt xenon or halogen puck while consuming only 3.5 watts each puck.

FEATURES

- 18° Adjustment
- 12V Low Voltage System
- 2700K, 3000K, 3500K or 4000K @ 90+ CRI
- Recessed or surface mount
- Easy installation
- Dimmable with power supply
- 12" to 48" extension cables accessory available
- No flicker delay or warm up like compact fluorescent products
- No UV light or infrared wavelengths
- 5-Year Limited Warranty
- Each puck comes with a 72" wire and connector

ELECTRICAL

Input Voltage: 12VDC

Lumens / Wattage: 300lm / 3.5W

Color Temperature: 2700K, 3000K, 3500K, 4000K

Color Rendering Index: 90+ CRI Operating Temperature: 0° C to 40° C Cord Length: 72" wire and connector

Maximum # of Units Per Interconnect: Six luminaires can be connected to interconnect (NMPA-6P-24). Each luminaire must

connect to interconnect, cannot daisy chain.

Life Expectancy: 50,000 hours **Dimming:** Specified by driver

Cabinet Installation: Up to three puck lights may be installed in an enclosed cabinet size of 3.5" x 11.5" x 12"

LABELS AND LISTINGS

- cULus Listed for Damp Location
- cULus Listed for under-cabinet and cabinet use
- 5-Year Limited Warranty
- RoHS compliant










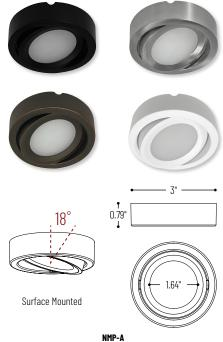








PRODUCT IMAGES AND DIMENSIONS



Adjustable Josh LED Puck Light



NMP-AREC Recessed Flange Accessory

12V Adjustable Josh LED Puck Light

Color Temperature Finish NMP-A27 = 2700K B = Black **NMP-A30** = 3000K **BZ** = Bronze NMP-A35 = 3500K BN = Brushed Nickel NMP-A40 = 4000K W = White

Recessed Flange Accessory Accessory Type

NMP-AREC = Recessed Flange B = Black **BZ** = Bronze

BN = Brushed Nickel W = White

Example: NMP-A30W = Adjustable Josh LED Puck Light, 3000K, White Finish



Type **Project** Catalog No. **Notes**



6-Port Power Line Interconnect

NMPA-6P-24B Black NMPA-6P-24W White Terminal block connects up to six

LED Josh Puck lights to a Nora driver.

Includes 24" cord with RCA jack.



Extension Cable

NMPA-EW-12	12"
NMPA-EW-24	24"
NMPA-EW-36	36"
NMPA-EW-48	48"

Finish: Black (B), White (W)

Used to extend the length of the cable from the puck to the terminal block. Linkable up to 110".



2' Wire Raceway

	,	
NATL-422B		Black
NATL-422W		White

Field-cuttable plastic. Includes wire channel with double faced tape and



In-Line Touch Dimmer

NATL-518W

72W max., no power fail memory, touch on/off and hold to dim.



Direct Plug-In LED Driver

NAPK-524W/12 24W / White NAPK-560W/12 60W / White

Input Voltage: 120V Dimming: Non-Dimmable



Class II Hardwire LED Driver with Breakers, MLV Dimming

NMT-244/12C2D1 120V input NMT-244/12C2D2 277V input

Input Voltage: 120V or 277V Dimming: Magnetic Low Voltage

Breakers: (4) 60W Note: Power Line Connector(s) not

included



Class II Hardwire LED Driver 0-10V Dimming

NATL-5060-12-HWD10	60W
MAIL JUUU IZ IIMDIU	0011

Input Voltage: 120-277V Dimming: 0-10V

Includes: 10' Power Line Connector



Class II Hardwire LED Driver with Regulator, MLV Dimming

NMTD-40/12D	40W
NMTD-60/12D	RNW

Input Voltage: 120-277V Dimming: Magnetic Low Voltage Regulator: Integral regulator for

constant current and voltage Includes: 10' Power Line Connector



Class II Hardwire LED Driver **ELV** dimming

NAPKED-5040HW 12V 35W NAPKED-5060HW 12V 60W

Input Voltage: 120V Dimming: Triac or ELV

Includes: 10' Power Line Connector



Class II Universal Dimming Driver

NPSU-60W/12 60W Input Voltage: 110-277V Dimming: Triac, ELV, MLV, 0-10V, PWM Note: Power Line Connector not

included



Power Line Connector

NALTL-10 10' Cable NALTL-30 30' Cable

For use with Class II drivers. Carries output from driver, requires power line cable.



Power Line Splitter

NATL-302W 5" Cable

Splits power line connector into two separate leads, requires power line interconnects.



NATL-415W

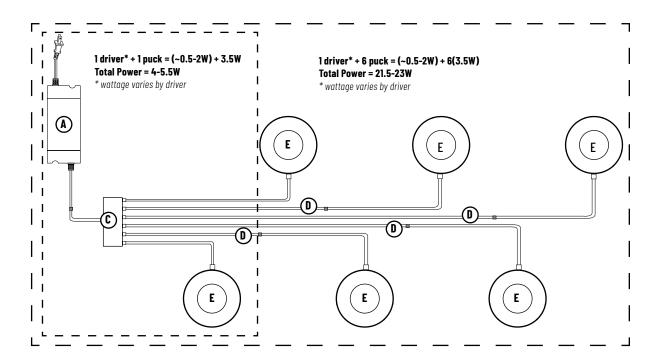
Use to join low voltage lead to low voltage power line connector or interconnector.



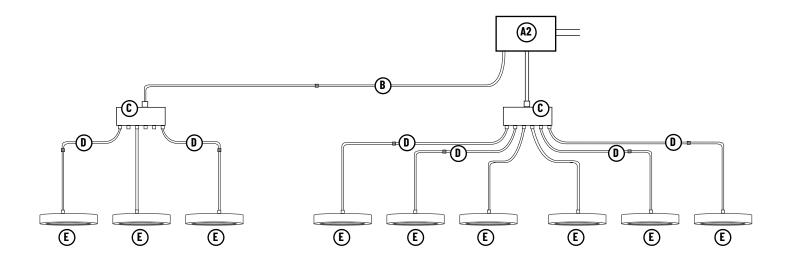
Low Voltage Splice Box



Туре **Project** Catalog No. Notes



Α	NAPK-560W/12	12V 60W Direct Plug-In Driver
A2	NMTD-60/12D	12V 60W Dimmable Class II Power Supply
В	NALTL-10	10' Power Line Connector
С	NMPA-6P-24	Power Line Interconnect with 6-port terminal block
D	NMPA-EW-12B/W NMPA-EW-24B/W NMPA-EW-36B/W NMPA-EW-48B/W	12" Extension Cable 24" Extension Cable 36" Extension Cable 48" Extension Cable
E	NMP-A	12V Adjustable Josh LED Puck Light



PHOTOMETRICS

12V Josh LED Puck Light

Type

Project

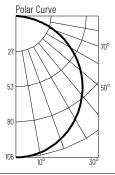
Catalog No.

Notes

Test Information

Test Number: NTS158R1 Part Number: NMP-A27W Beam Spread: 113° Wide Flood Lumens: 305lm

Wattage: 4.27W Efficacy: 61lpw CCT / CRI: 2700K / 90 CRI Spacing Criteria (0°-180°): 1.26 Spacing Criteria (90°-270°): 1.26



Illuminance at a Distance		
Distance from Luminaire FC at Nadir		В
4'	6.6fc	

Luminaire	FC at Nadir	Beam Diameter
4'	6.6fc	12'-2"
6'	3fc	18'-4"
8'	1.7fc	24'-5"
10'	1.1fc	30'-6"
12'	0.7fc	36'-7"

Zonal Lumen Summary

	,	
Zone	Lumens	% Luminaire
0-30	82	27.0
0-40	135	44.2
0-60	239	78.4
0-90	305	100
90-180	0	0
0-180	305	100

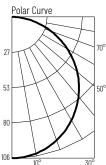
Candela	able
Vertical Angles	Candela
0	106
5	106
15	102
25	95
35	84
45	71

Test Information

Test Number: NTS159R1 Part Number: NMP-A30W Beam Spread: 113° Wide Flood

Lumens: 306lm Wattage: 4.96W Efficacy: 62lpw

CCT / CRI: 3000K / 90 CRI Spacing Criteria (0°-180°): 1.26 Spacing Criteria (90°-270°): 1.26



Illuminance at a Distance

Distance from Luminaire	FC at Nadir	Beam Diameter
4'	6.6fc	12'-2"
6'	3.0fc	18'-4"
8'	1.7fc	24'-6"
10'	1.1fc	30'-7"
12'	0.7fc	36'-8"

Zonal Lumen Summary

Zone	Lumens	% Luminaire
0-30	83	26.9
0-40	135	44.1
0-60	240	78.3
0-90	306	100
90-180	0	0
0-180	306	100


Candela Table

Vertical Angles	Candela
0	106
5	106
15	102
25	95
35	84
45	71

Test Information

Test Number: NTS160R1 Part Number: NMP-A35W Beam Spread: 113° Wide Flood

Lumens: 312lm Wattage: 4.98W Efficacy: 63lpw CCT / CRI: 3500K / 90 CRI Spacing Criteria (0°-180°): 1.26 Spacing Criteria (90°-270°): 1.26



Illuminance at a Distance

Distance from Luminaire	FC at Nadir	Beam Diameter
4'	6.7fc	12'-2"
6'	3.0fc	18'-4"
8'	1.7fc	24'-5"
10'	1.1fc	30'-6"
12'	0.8fc	36'-7"

Zonal Lumen Summary

Zone	Lumens	% Luminaire
0-30	69	22.1
0-40	115	36.7
0-60	236	75.5
0-90	312	100
90-180	0	0
0-180	312	100

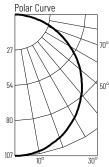
Candela Table

Vertical Angles	Candela
0	108
5	107
15	103
25	96
35	85
45	72

Test Information

Test Number: NTS161R1 Part Number: NMP-A40W Beam Spread: 113° Wide Flood

Lumens: 307lm Wattage: 4.89W Efficacy: 63lpw CCT / CRI: 4000K / 90 CRI Spacing Criteria (0°-180°): 1.26 Spacing Criteria (90°-270°): 1.26



Illuminance at a Distance

Distance from Luminaire	FC at Nadir	Beam Diameter
4'	6.7fc	12'-1"
6'	3fc	18'-2"
8'	1.7fc	24'-2"
10'	1.1fc	30'-4"
12'	0.7fc	36'-4"

Zonal Lumen Summary

-		
Zone	Lumens	% Luminaire
0-30	69	22.4
0-40	114	37.2
0-60	234	76.2
0-90	307	100
90-180	0	0
0-180	307	100

Candela Table

Vertical Angles	Candela
0	107
5	107
15	103
25	96
35	85
45	71