# NIOC-4RPH

## 4" Iolite Can-less Round Pinhole Source: 12W LED 950lm

## PRODUCT DESCRIPTION

4" lolite can-less downlights can be installed in new construction or remodel applications. Fixed pinhole trims focuses the beam spread through a small opening.

#### FEATURES

- No housing required IC Air-Tight rated
- Easy installation for remodel or new construction applications
- $\cdot$   $\,$  Variety of trim accessories to configure desired appearance
- $\cdot$   $\,$  Quick disconnect allows for extended lengths
- Dedicated CCT or Comfort Dim (warm dim)
- Flood optic, narrow flood and spot optics (included)
- · 5-Year limited warranty
- ENERGY STAR certified
- · cULus Listed for Wet Locations

### SPECIFICATION

**Construction:** Trims are constructed of heat dissipating, die-cast aluminum. Aluminum die-cast LED module is threaded to fit the trim and transfer heat.

**Air Flow Restriction:** Luminaire has factory installed gasket to restrict airflow from room into ceiling plenum to <2CFM (cubic feet per minute) in accordance with ASTM-283 Air-Tight requirements.

Clearance: IC rated luminaires are rated for direct contact with insulation (not spray foam insulation), no minimum clearance is required.

**Driver Box:** Prewired junction box includes 7" quick connect wire to LED module for ease of installation. Junction box includes two  $\frac{1}{2}$ " trade size knockouts and snap on cover.

Maximum length between luminaire and driver is 40'. For longer remote driver remote run length, consult factory.

**Mounting:** No housing is required, two tensions steel spring clips secure luminaire to ceiling. Accommodates ceiling thickness up to 3/\*. New construction frame-in kit is available, see accessories.

### OPTICS

Each module includes field changeable optics (spot, narrow flood and flood - preinstalled).

### ELECTRICAL

Input Voltage: 120VAC Lumens / Wattage: 950Im / 12W Color Temperature: 2700K, 3000K, 3500K or 4000K Color Rendering Index: 90+CRI Operating Temperature: 0°-30°C Lifetime: 50,000 hours @ L70 Comfort Dim: Comfort Dim color tunes the temperature from a bright 3100K, to a romantic and comfortable 2000K on a gradual, even curve. Available in 750Im <u>only</u>. Dimming: Triac or ELV

Accessories: Luminaire will accommodate (1) hex louver and (1) translucent deco collar or opaque snoot, no accessory holder is required, see accessories page.

### LABELS AND LISTINGS

- · cULus Listed for Wet Locations
- ENERGY STAR certified
- <u>5-Year Limited Warranty</u>
- RoHS Compliant
- $\cdot$   $\,$  Certified to the high efficacy requirements of California Title 24 JA8-2022 \,



Туре

### Project

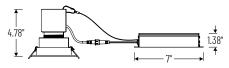
Catalog No.

### Notes

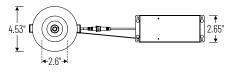
Performance Data			
Part Number	Lumens	CCT	Optic
NIOC-4RPH40XMPW	983lm	4000K	Spot
NIOC-4RPH40XMPW	967lm	4000K	Narrow
NIOC-4RPH40XMPW	933lm	4000K	Flood
		0.0T	

Delivered lumens will vary depending on CCT, optic and finish

#### **PRODUCT IMAGES & DIMENSIONS**







## 4" Iolite Can-less Round Pinhole Trim





**HZMPW** Haze Pinhole / Matte Powder White Flange

# MPW Matte Powder White

Pinhole & Flange

#### ltem Number

NIOC-4RPHHZMPW = Haze Pinhole & Matte Powder White Flange NIOC-4RPHMPW = Matte Powder White Pinhole & Flange







**Driver Box** 



NJCB-12 = 12W / 120VAC input / Triac or ELV dimming

Example: NIOC-4RPHMPW / NIOC-24LED930X / NJCB-12 = 4" lolite Can-less Pinhole Trim, Matte Powder White finish, 3000K LED Module, 12W Driver Box with 120VAC input; Triac or ELV dimming

# **Iolite Can-less Accessories**

4" Iolite Can-less Round Pinhole

# Type Project Catalog No. Notes

### FIELD CHANGEABLE OPTICS

lolite luminaires include spot, narrow flood and flood optics. Optics can be changed in the field by removing LED module from die-cast trim. Optional frosted and TIR optics are also available.



#### TRIM ACCESSORIES

lolite accessories can be added at any point in the design process. Accessories easily install between LED module and die-cast trim. Luminaire will accommodate (1) hex louver and (1) collar accessory, no accessory holder required.



#### **MOUNTING ACCESSORIES**

lolite canless luminaires are ready to be installed out of the box. Additional mounting accessories can be used to assist during installation or extend length between driver box and luminaire.



**Quick Connect Extension Cables** 

NCA-EW-4	
NCA-EW-10	

Use to extend the length between luminaire and driver box. Can be connected together to create custom lengths. Maximum length between luminaire and driver is 40'. For longer remote driver remote run length, consult factory.

4' Cable

10' Cable



New Construction Frame-In

NF-R124

Universal new construction frame-in can be used to assist installing can-less recessed downlighting.



# **PHOTOMETRICS**

# 4" Iolite Can-less Round Pinhole

## **Test Information**

Test Number: NTR2092R1 Part Number: NIOC-4RPH40XMPW Beam Spread: 28° Spot Lumens: 983lm Wattage: 11.81W Efficacy: 83lpw CCT / CRI: 4000K / 90 CRI Spacing Criteria (0°-180°): 0.48 Spacing Criteria (90°-270°): 0.48

Polar Curve	lllu D
664 70°	
1328 50°	
1993	
2657 10° 30°	
Polar Curvo	

_	Illuminance at a	Distance	
	Distance from Luminaire	FC at Nadir	Beam Diameter
	4'	166fc	2'-0"
500	6'	73.8fc	3'-0"
> 50°	8'	41.5fc	3'-11"
	10'	26.6fc	4'-11"
	12'	18.5fc	5'-11"

~ `				
Zonal Lumen Summary				
	Zone	Lumens	% Luminaire	
	0-30	772	78.6	
	0-40	844	85.9	
	0-60	922	93.8	
	0-90	983	100	
	90-180	0	0	

983

100

Туре Project

Notes


Catalog No.

0-180

Candela Table			
Candela			
2657			
2385			
1192			
501			
78			
54			

## **Test Information**

Test Number: NTR2093R1 Part Number: NIOC-4RPH40XMPW Beam Spread: 39° Narrow Flood Lumens: 967lm Wattage: 11.82W Efficacy: 82lpw CCT / CRI: 4000K / 90 CRI Spacing Criteria (0°-180°): 0.64 Spacing Criteria (90°-270°): 0.64



1	Illuminance at a	Distance	
70°	Distance from Luminaire	FC at Nadir	Beam Diameter
-	4'	113fc	2'-10"
500	6'	50.0fc	4'-4"
50°	8'	28.1fc	5'-8"
	10'	18.0fc	7'-1"
	12'	12.5fc	8'-6"

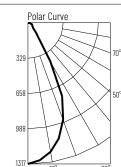
Zonal Lumen Summary			
Zone	Lumens	% Luminaire	
0-30	748	77.4	
0-40	822	85.0	
0-60	901	93.2	
0-90	967	100	
90-180	0	0	
0-180	967	100	

Condolo Toble

Candela		
1801		
1705		
1244		
559		
75		
54		

### **Test Information**

Test Number: NTR2094R1 Part Number: NIOC-4RPH40XMPW Beam Spread: 53° Flood Lumens: 933lm Wattage: 11.83W Efficacy: 79lpw CCT / CRI: 4000K / 90 CRI Spacing Criteria (0°-180°): 0.86 Spacing Criteria (90°-270°): 0.86



# Illuminance at a Distance

	indiminance at a	biotanoo	
70°	Distance from Luminaire	FC at Nadir	Beam Diameter
	4'	69.9fc	4'-0"
500	6'	31.1fc	6'-0"
50°	8'	17.5fc	8'-0"
	10'	11.2fc	10'-0"
	12'	7.77fc	12'-0"

## Zonal Lumen Summary

Zonar Eamon oannnary				
Zone	Lumens	% Luminaire		
0-30	646	69.2		
0-40	766	82.2		
0-60	860	92.2		
0-90	933	100		
90-180	0	0		
0-180	933	100		

Cande	la	Lahl	e

Vertical Angles	Candela
0	1118
5	1093
15	949
25	641
35	163
45	63

### Lumen Output Multipliers

Color Temperature: 2700K (0.86), 3000K (0.91), 3500K (0.94), 4000K (1.00)



013124P3