## NHIOICD-415 / NHIOICD-420 / NHIOICD-425 NHIOICDCP-415 / NHIOICDCP-420 / NHIOICDCP-425

4" Iolite IC Air-Tight High Lumen New Construction Housing

Source: 20W to 28W LED 1500lm to 2500lm

# Type Project Catalog No. Notes

#### PRODUCT DESCRIPTION

New construction housing for use in insulated ceilings can be in direct contact with insulation. Air-tight construction provides energy savings by reducing the flow of air through the ceiling. Patented design allows for easy, tool-less removal of the driver.

#### **SPECIFICATION**

**Housing:** 0.040" Aluminum housing can be installed in ½" ceiling thickness, an extension collar (NIO-4EXTC2) is available for ceiling thickness up to 2".

Patented Driver Assembly: Allows driver to slide out of housing without tools from the room side. Housing includes a removable top cover for driver maintenance above the ceiling.

**Air Flow Restriction:** Meets requirments of Air-Tight (AT) <2CFM (cubic feet per minute) in accordance with ASTM-283 Air-Tight requirements.

**Clearance:** "IC" Insulated ceiling housings are direct contact rated. Not to be used in direct contact with spray foam insulation.

Bar Hangers: Two 13-3/4" to 24-1/2" adjustable bar hangers with captive nails are included on housing. Bar hanger brackets are parallel to junction box, but can be repositioned 90° perpendicular to junction box if desired. "L"-shaped bar hanger foot to align to bottom of construction joist. A T-bar notch allows for easy installation in a suspended ceiling.

Junction Box: Pre-wired 25 cubic inch 0.064" thick galvanized steel, with seven ½" knockouts, four Romex® pryouts, and snap on covers. All leads are #18AWG wire, the ground wire is connected to the bottom, and quick connectors are supplied on all leads. Maximum of 8 no. 12 AWG through branch circuit conductors suitable for at least 90°C permitted in junction box. Junction box is accessible from the room side through housing opening.

**Emergency:** Housing can be specified with connections for emergency battery installation. Requires access above ceiling. Must specify battery with remote test switch separately (NEPK-07LEDUNV). Note: Emergency is not compatible with Chicago Plenum housings.

#### ELECTRICAL

	415LE4	415LUPEQ	420LE4	425LE4		
Input Voltage	120/277V					
Input Power	20W	20W	24W	28W		
Power Factor	≥0.90					
Dimming	Triac / ELV / 0-10V	Lutron EcoSystem	Triac / ELV / 0-10V			
Operating Temp.	40°C max.	25°C max.	30°C max.	25°C max.		

#### **COMPATIBLE TRIMS**

CATALOG NO.	DESCRIPTION
NIO-4RC	4" Round Adjustable Cone Regress
NIO-4SC	4" Square Adjustable Cone Regress
NIO-4RG	4" Round Adjustable Surface Gimbal
NIO-4SG	4" Square Adjustable Surface Gimbal
NIO-4RD	4" Round Adj. Deep Regress (2000lm max.)
NIO-4SD	4" Square Adj. Deep Regress (2000lm max.)
NIO-4RNDC 🎰	4" Round Deep Reflector
NIO-4SNDC 🐽	4" Square Deep Reflector
NIO-4RPH 🎰	4" Round Pinhole
NIO-4RPHA	4" Round Adjustable Pinhole
NIO-4RSL	4" Round Adjustable Slot Aperture
NIO-4RNB 🎰	4" Round Bullnose
NIO-4SNB 🎰	4" Square Bullnose
NIO-4SNDSQ 🚭	4" Square Reflector / Square Aperture
NIO-4SDSQ	4" Square Adjustable / Square Aperture
	(2000lm max.)
<u>NIO−4RW</u> 🏚	4" Round Wall Wash (2000lm max.)
NIO-4SW 🎰	4" Square Wall Wash (2000lm max.)
NIO-4RTLA	4" Round Trimless Adjustable
NIO-4RTLNDC 🎰	4" Round Trimless Downlight
NIO-4PRTLA	4" PLUS Round Trimless
NIO-4PRTLNDC	4" PLUS Round Trimless Downlight

#### LABELS AND LISTINGS

- · cULus Listed for Damp Locations (Wet Locations when used with compatible trim)
- · ENERGY STAR certified
- · 5-Year Limited Warranty
- · RoHS Compliant
- FCC compliant
- · Patent #D824567S
- · Meets or exceeds ASTM-283 Air-Tight requirements









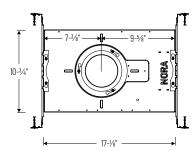




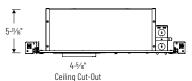
#### PRODUCT IMAGES AND DIMENSIONS

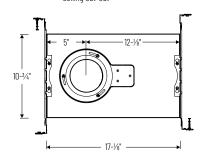






#### NHIOICD-415 / NHIOICDCP-415 NHIOICD-420 / NHIOICDCP-420





NHIOICD-425 / NHIOICDCP-425

**Optional Accessories** 

### 4" Iolite ICAT High Lumen New Construction Housing - Compatible with NIO-4 trims (except PLUS trims)

-	·	•	1 ·
Housing Type / Lumens / Wattage	Driver / Dimming	Optional Emergency	Description
NHIOICD-415 = IC Air-Tight, 1500lm / 20W NHIOICDCP-415 = Chicago Plenum, 1500lm / 20W	LE4 = 120/277V input; Triac / ELV / 0-10V dimming LUPE0 = 120/277V input; Lutron Hi-lume Premier 0.1% EcoSystem with Soft-On, Fade-to-Black (consult factory)	/PEM = Pre-Wired for Remote Emergency (not compatible with NHIOICDCP)	NEPK-07LEDUNY = Remote Emergency Battery w/Test Switch NIO-4EXTC2 = Ceiling Extension Collar up to 2"
NHIOICD-420 = IC Air-Tight, 2000lm / 24W NHIOICDCP-420 = Chicago Plenum, 2000lm / 24W NHIOICD-425 = IC Air-Tight, 2500lm / 28W NHIOICDCP-425 = Chicago Plenum, 2500lm / 28W	<b>LE4</b> = 120/277V input; Triac / ELV / 0-10V dimming	/PEM = Pre-Wired for Remote Emergency (not compatible with NHIOICDCP)	

Example: NHIOICD-420LE4 = 4" lolite ICAT High Lumen New Construction Housing, 2000lm / 24W, 120-277V input; Triac / ELV / 0-10V dimming

